***** STARFIRE S-6s



An *Effectively Simple*, Single Engine, 6 yd³ Broom Sweeper Mounted on a Full-Size Commercial Chassis.













- Highly Productive Performance
- Rugged and Reliable
- Extremely Maneuverable

The **S-6s** is a heavy duty, full-featured, single engine mechanical broom sweeper that is mounted on a full-size commercial chassis. Manufactured with reliability and simplicity in mind, the **S-6s** features a large 6 yd³ hopper and variable sweeping path of up to 12'. Combined with a 350 gallon water system and 12'2" hopper dump height, the **S-6s** is ideal for the most-demanding sweeping applications.

The environmentally conscious **S-6s** is SCAQMD PM-10 Rule 1186 <u>Certified</u>.

At Stewart-Amos, we build every sweeper to the highest quality standards that incorporate *effectively simple*. With ease of operation, service and maintenance in mind, we engineer and select each component and system to be rugged, reliable and uncomplicated while providing the most effective and highest sweeping performance.

We look forward to building one for you. Please contact your local dealer for more information or to arrange a demonstration.

Visit www.stewart-amos.com/dealer-locator to find a dealer in your area.

S-6s Standard Performance, Productivity & Safety Features:

- Large 350 gallon polyethylene water tank with 3.6 gpm diaphragm pump & elevator wash-down system come standard. Spray nozzles: 3 per gutter broom, 4 on main broom & 4 on front spray bar.
- One-piece all steel main frame consists of HD tube and thick liners. This structure allows for rugged & reliable durability.
- Elevator auto pivots up to 10" over fixed obstructions preventing impact damage. No operator judgment required.
- Unit is standard with a PTO-driven variable displacement, double piston, load sensing hydraulic pump. Each pump is 12 gpm @ 1100 rpm.
- 5 S-6s (single engine) components powered by chassis power take-off (PTO). PTO is "hot shift" and overspeed protected, which provides reliable operation while sweeping or driving when PTO has not been shut down.
- 6 Effectively simple electric-over hydraulic system with built-in hydraulic pressure gauges for ease of service.
- The Stewart-Amos Exclusive 3-Shaft Elevator

Two Adjustmen Adjustmen

Extended Chain Life. 3rd shaft provides proper return (upper) chain support. This allows chains to run as loose as possible, dramatically improving chain wear life versus similar 2-shaft designs.

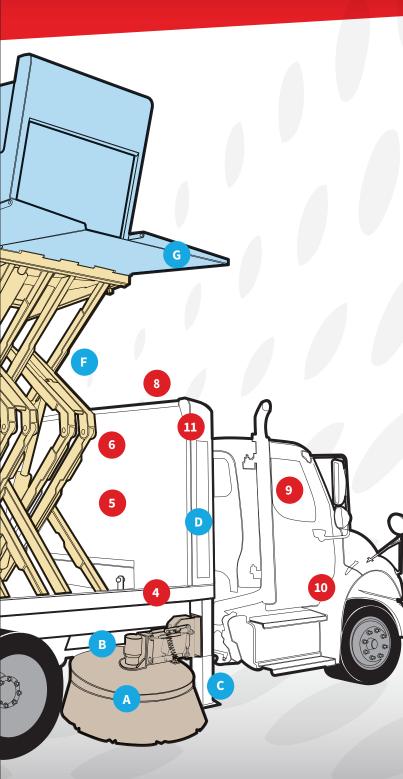
Reduced Maintenance Costs. 3rd shaft provides twice the number of chain adjustment points. Together with reduced chain wear, this significantly reduces maintenance downtime & costs versus 2-shaft designs.

Better Loading/Sweeping Performance.

Eliminates chain clapping common in 2-shaft designs. 3rd shaft optimizes chain spacing, reduces clogging & ensures more effective sweeping of large, bulky debris.

- 8 Electric-powered, continuous-running hydraulic oil cooler is vertically-mounted to prevent clogging & provide maximum cooling.
- Color camera system keeps operator facing forward. Sweeper comes standard with dashboard-mounted 7" color monitor with right gutter broom & rear backup cameras. Optional hopper dump observation & hopper inside loading view cameras are available.
- Available on your choice of 33,000# GVWR chassis. Optional air ride suspension is standard.
- Rear lockable canopies protect components from passing branches, elements & vandalism. Canopies prevent algae growth in water tank which can clog spray nozzles.

11






Spring-balanced, free-floating main & gutter brooms automatically apply correct surface pressure for maximum broom wear life. In-cab gutter broom electric tilt is standard.



Case drains for all the hydraulic motors protect shaft seals from pressure leaks minimizing repairs & replacements.



Front stabilizers automatically deploy during hopper dumping to provide added safety & stability when dumping heavy, sticky, or unbalanced loads.



Electrical relays & fuses are protected from the elements in a sealed NEMA 4 enclosure. The wiring is heat stamped with numbers for easy identification.

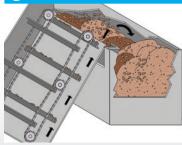


Off-set hydraulic elevator drive motor is protected against shock loading.



Massive double "X" style lift scissors & 4-corner hopper lift ensure exceptional hopper stability when dumping wet, unbalanced, or sticky debris.

I Top-Loading Hopper



Extended 12-flight elevator maximizes hopper loading by filling from the top down, not from the side. Top loading reduces unused hopper space increasing productivity.



Variable dump height hopper (up to 12' 2" high) with 54" extra-long dump door easily reaches most dump trucks.

H Main Broom Channeler



Main broom channeler (optional) effectively sweeps large quantities or bulky & light debris (leaves/pine straw). Self-adjusting as main broom wears.

S-6s SPECIFICATIONS

General:

Debris Hopper: 6.0 cubic yards Sweeping Path: 12' maximum Dump Height (variable): 15" to 146" Turning Radius*: 22' 5" Overall Length*: 25' 4" Overall Height*: 9' 6" including strobe lights GVWR*: 33,000#

*Based upon sweeper unit mounted on Freightliner M2 chassis

Main Broom:

Length: 58" Diameter: 36" Type: Chevron combo Drive: Hydraulic motor/direct drive & reversible Mounting: Full floating, trailing arm, with shocks Lift Control: Hydraulic, in-cab Dirt Shoes: Carbide, 2" wide

Gutter Brooms:

Diameter: 54" Type: Spring-balanced auto wear compensating Drive: Hydraulic & reversible Mounting: Free-floating, trailing arm Lift Control: Hydraulic, in-cab Tilt Control: In-cab (electric) Speed: Variable, controlled by proportional valve

Elevator System:

Type: 12-flight squeegee with replaceable rubber edging Liner: Bolt-in, 2-piece AR steel liners Chain: HD constant radius roller chain Sprockets: Urethane Shafts: Three Drive: Hydraulic, in-cab, & reversible Lift Control: Hydraulic, in-cab Elevator Stall Warning: Buzzer & light in-cab Flushing System: Built-in

Debris Hopper:

Volumetric Capacity: Top loading 6.0 cubic yards Dump Height (variable): 15" to 146" Hopper Door Reach from Side: 54" Inspection door, window & safety prop 4 Corner hopper lift Quad (4) double "X" style lift scissor

Hydraulic System:

Hydraulic Pump: PTO-driven with double piston, variable displacement, & load sensing Capacity: 12 gpm @ 1100 rpm Reservoir: 45 gallons Hydraulic Oil Filter: 10 micron Oil Cooler: Electric vertically mounted Integral hydraulic pressure gauges

Water Spray System:

Tank Capacity: 350 gallons Construction: Polyethylene Pump: 3.6 gpm electric diaphragm run dry pump Spray Nozzles:

- 4 on front spray bar
- 3 on each gutter broom
- 4 on main broom
- Fill Hose: 2½" x 20' with NST coupler & anti-siphon air gap

Water Pump Prefilter: 80 mesh Elevator flush out system Air purge system

Electrical System:

Alternator: 100 AMP Voltage: 12 volt LED Lights: front & rear strobe lights; gutter brooms & rear mounted working lights; license plate; 2 stop/turn/tail; and clearance lights Backup alarm Electric heat stamped every 2"

The Right Sweepers to Match Your Needs

Whatever your sweeping challenge, Stewart-Amos has the right sweeper to match your needs. We offer a full line of *effectively simple* mechanical broom and regenerative air street sweepers.



Harrisburg, PA USA 800.482.2302 stewart-amos.com

Specifications are subject to change without notice. Copyright © Stewart-Amos Sweeper Co. / 2017

Camera & Monitor Safety System:

7" Color monitor with right side gutter broom & rear backup color cameras

Instrumentation & Controls:

Sweeper function rocker switches Elevator stall alarm & light Console night light

Paint:

Body: Standard white high-gloss urethane enamel Undercarriage: Flat black enamel

Standard Accessories:

Auto pickup in reverse Independent left & right gutter brooms 50 gallon Operators, parts & maintenance manuals In-cab adjustable gutter broom sweeping path Top mounted, front & rear amber LED lights

Limited Warranty Policy:

The Starfire S-6s sweeper is guaranteed to be free from defects due to faulty materials and/or workmanship for a period of 12 months, or 1,000 hours (whichever occurs first). Liability is limited to replacement of defect parts at factory or authorized dealer. The standard warranty of the chassis manufacturer and auxiliary engine applies. *Please read full warranty statement for details and limitations.*

Sold and Supported Locally by:

Available Options: (not included in base price)** Arrow board Automatic lubrication systems Bristle strips dirt-show brushes 54' gutter brooms for a 12' path

Water pumps; additional 3.6 gpm High output auxiliary engine 74.3 HP @ 2600 rpm ILOS Load sensing hydraulic system with variable displacement pump ILOS 250 gallon auxiliary water tank Hopper vibrator On-board high pressure spray wash-down system with hose reel; 50' of hose and wand Strobe light protectors Front mounted magnet Epoxy hopper liner Stainless steel hopper Extended warranties Dual steer chassis

Available on:



